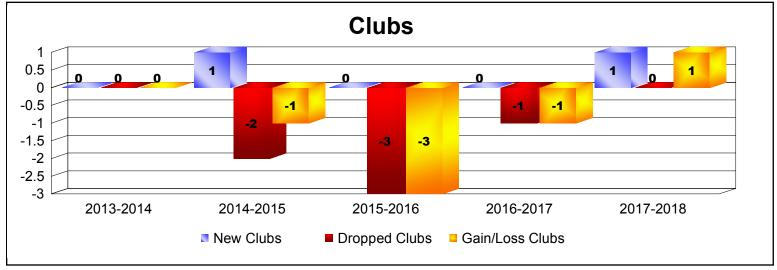
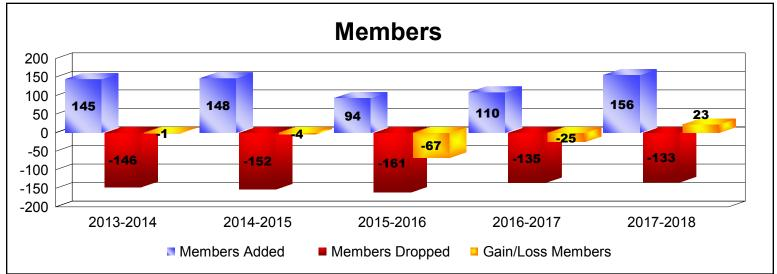
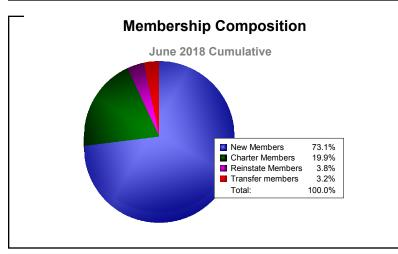
District 9 EC

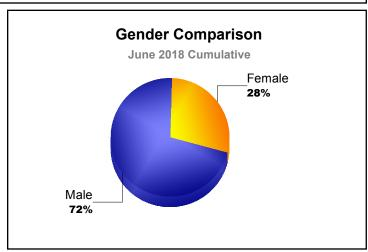
As of June 2018 Cumulative

Year	New Clubs	Dropped Clubs	Gain/ Loss Clubs	New Members	Charter Members	Reinstate Members	Transfer Members	Total Member Added	Total Members Dropped	Gain/ Loss Members
2013-2014	0	0	0	139	0	2	4	145	-146	-1
2014-2015	1	-2	-1	106	30	2	10	148	-152	-4
2015-2016	0	-3	-3	84	1	5	4	94	-161	-67
2016-2017	0	-1	-1	98	2	3	7	110	-135	-25
2017-2018	1	0	1	114	31	6	5	156	-133	23
Average	0	-1	-1	108	13	4	6	131	-145	-15









MBR0065 Page 1 of 1 8/27/2018 9:24:18AM